RAHA COLLEGE RAHA, NAGAON-782103 FEEDBACK REPORT 2018-19

A.Feedback on course

Table-1 Relevance of the course

Parameters	Excellent	Very Good	Good	Average	Poor	Total
Relevance of the course	12	24	47	7	0	90

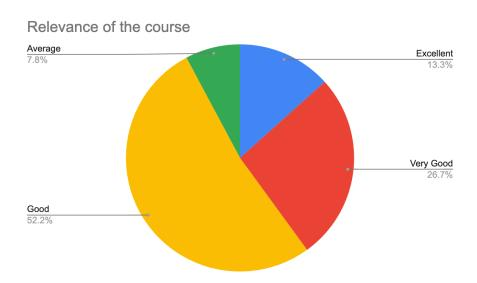


Table-2 Developing Analytical Skill

Parameters	Excellent	Very Good	Good	Average	Poor	Total
Developing Analytical Skill	6	28	39	15	2	90

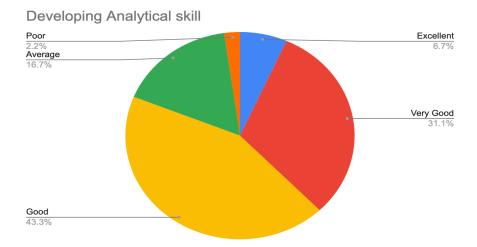


Table-3 Availability of optional subject within the course

Parameters	Excellent	Very Good	Good	Average	Poor	Total
Availability of optional subject within the course	14	30	31	13	2	90



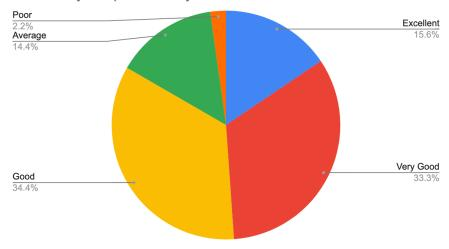
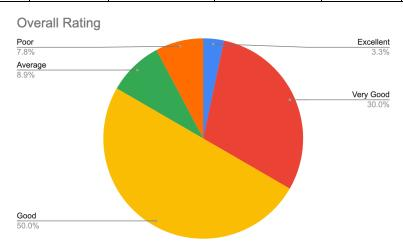


Table-4 Overall Rating

Parameters	Excellent	Very Good	Good	Average	Poor	Total
Overall rating	3	27	45	8	7	90



B.Feedback on Teachers

Table-5 Knowledge Base

Parameters	Excellent	Very Good	Good	Average	Poor	Total
Knowledge Base	24	25	29	12	0	90



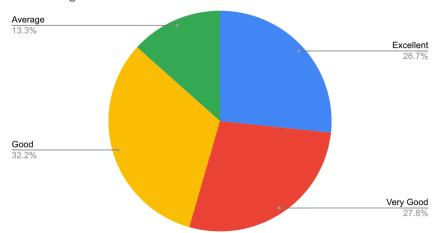


Table-6 Communication skill

Parameters	Excellent	Very Good	Good	Average	Poor	Total
Communication Skill	11	26	45	8	0	90

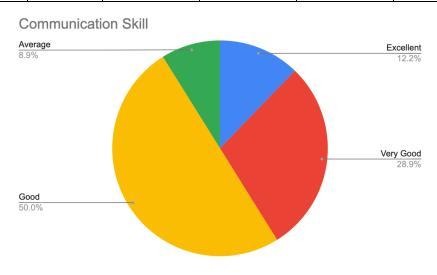


Table-7 Accessibility of Teacher

Parameters	Excellent	Very Good	Good	Average	Poor	Total
Accessibility of Teacher	25	43	21	1	0	90

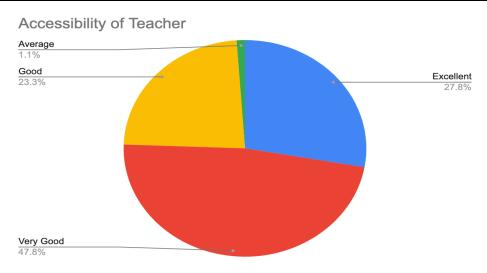


Table-8 Ability to design and evaluate assignment

Parameters	Excellent	Very Good	Good	Average	Poor	Total
Ability to design and evaluate assignment	18	31	33	8	0	90

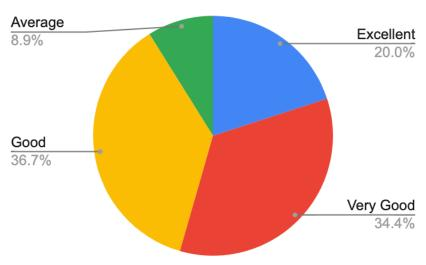


Table-9 Coverage of Syllabus

Parameters	Excellent	Very Good	Good	Average	Poor	Total
Coverage of syllabus	26	28	28	8	0	90

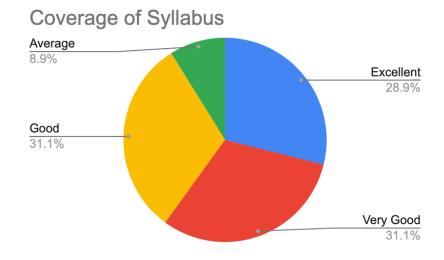


Table-10 Encouragement by the teacher for student participation

Parameters	Excellent	Very Good	Good	Average	Poor	Total	
------------	-----------	-----------	------	---------	------	-------	--

Encouragement by the teacher for student participation	35	29	13	13	0	90
--	----	----	----	----	---	----

Encourage by the teacher for student...

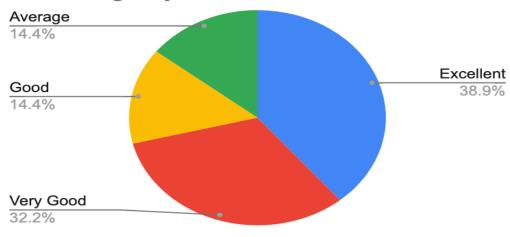


Table-11 Overall Rating

Parameters	Excellent	Very Good	Good	Average	Poor	Total
Overall Rating	12	39	33	6	0	90

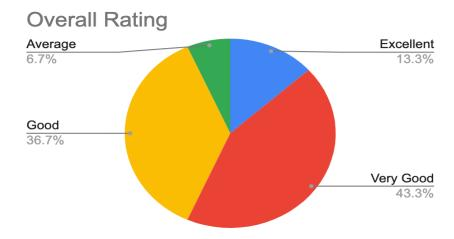


Table-12 Availability of materials for prescribed reading.

Parameters	Excellent	Very Good	Good	Average	Poor	Total
Availability of materials for prescribed reading	13	20	40	13	0	90

Availability of Materials for prescribed reading

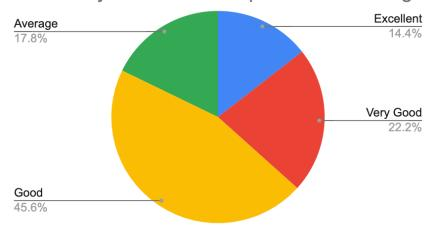


Table-13 Availability of reference books

Parameters	Excellent	Very Good	Good	Average	Poor	Total
Availability	10	21	37	19	2	90

Availability of reference books

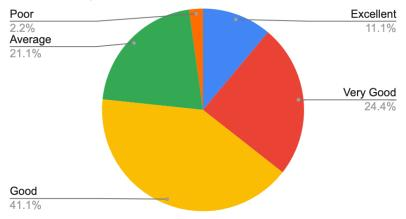


Table-14 Accessibility of books and journals

Parameters	Excellent	Very Good	Good	Average	Poor	Total
------------	-----------	-----------	------	---------	------	-------

Accessibility of books and journal	7	13	55	13	2	90
------------------------------------	---	----	----	----	---	----

Availability of books and journal

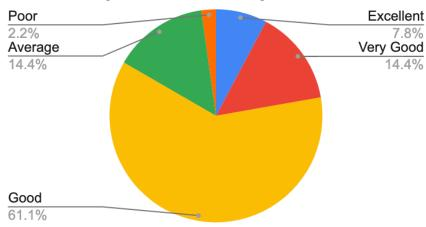


Table-15 Availability of latest edition

Parameters	Excellent	Very Good	Good	Average	Poor	Total
Availability	7	10	50	21	2	90

Availability of latest edition

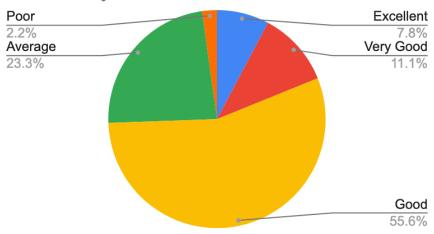
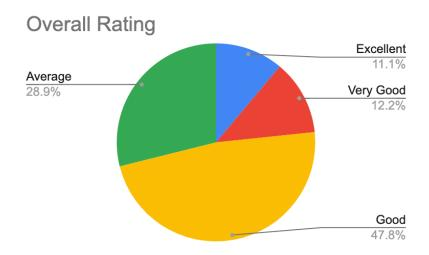


Table-16 Overall Rating

Parameters	Excellent	Very Good	Good	Average	Poor	Total
Overall rating	10	21	43	26	0	90



D. Internal Assessment

Table-17 Fair and transparent internal assessment.

Parameters	Excellent	Very Good	Good	Average	Poor	Total
Fair and transparent internal assessment	10	28	34	15	3	90

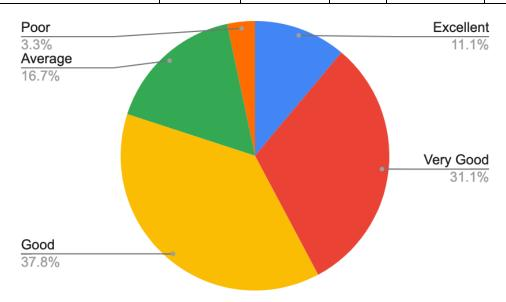
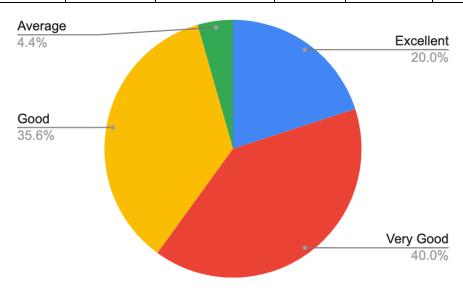


Table-18 Does it help in your course grade

Parameters	Excellent	Very Good	Good	Average	Poor	Total
Does it help in your course	18	36	32	4	0	90



E. INFRASTRUCTURE FACILITIES

Table-19 Girls common room

Parameters	Excellent	Very Good	Good	Average	Poor	Total
Girls common Room	0	3	24	16	47	90



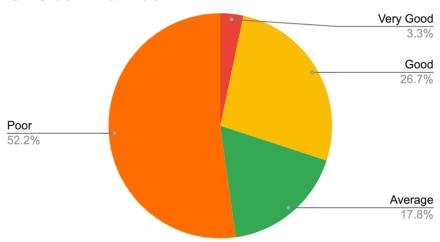


Table-20 Drinking water

Parameters	Excellent	Very Good	Good	Average	Poor	Total
Drinking water	6	5	28	24	27	90

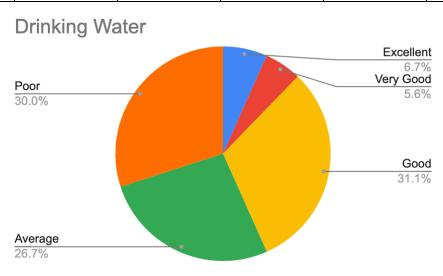


Table-21 Toilet

Parameters	Excellent	Very Good	Good	Average	Poor	Total
Toilet	2	3	15	11	59	90

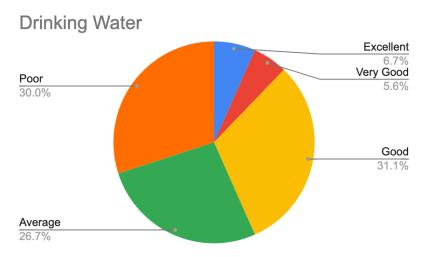
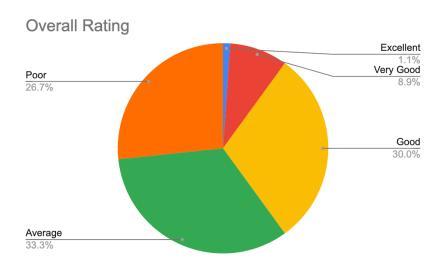


Table-22 Overall Rating

Parameters	Excellent	Very Good	Good	Average	Poor	Total
Overall Rating	1	8	27	30	24	90



F. INSTITUTIONAL ENVIRONMENT

Table-23 Career Guidance

Parameters	Excellent	Very Good	Good	Average	Poor	Total
Career guidance	13	21	44	11	1	90

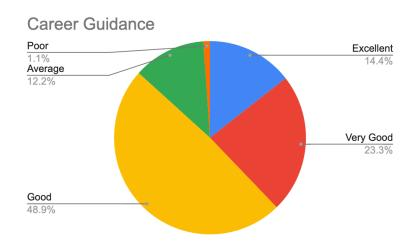


Table-24 Grievance Redressal

Parameters	Excellent	Very Good	Good	Average	Poor	Total
Grievance Redressal	7	11	51	13	0	90



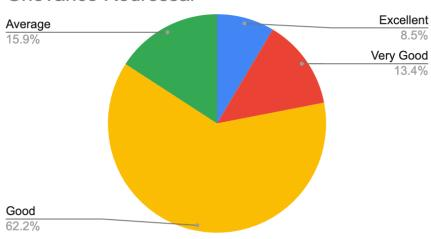


Table-25 Student Administration

Parameters	Excellent	Very Good	Good	Average	Poor	Total
Student Administration	10	15	44	21	1	90

Student Administration relation

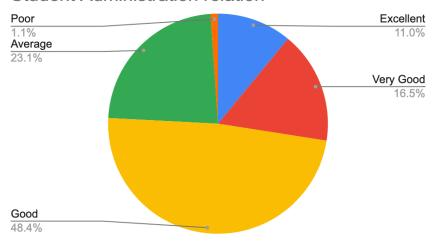


Table-26 Canteen Facilities

Parameters	Excellent	Very Good	Good	Average	Poor	Total
Canteen facilities	4	5	49	24	8	90



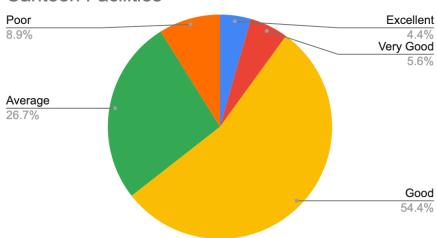


Table-27 Student-Student Union relationship

Parameters	Excellent	Very Good	Good	Average	Poor	Total
Student-Student Union relationship	6	10	37	30	7	90



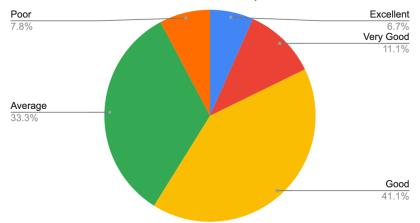


Table-28 Availability of Extra-Curricular activities

Parameters	Excellent	Very Good	Good	Average	Poor	Total
Availability Of Extracurricular activities	7	5	38	34	6	90



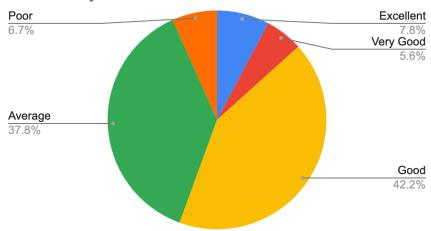


Table-29 Overall rating

Parameters	Excellent	Very Good	Good	Average	Poor	Total
Overall Rating	7	8	56	18	1	90



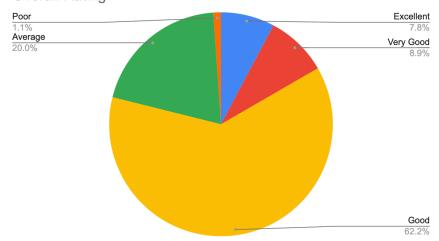
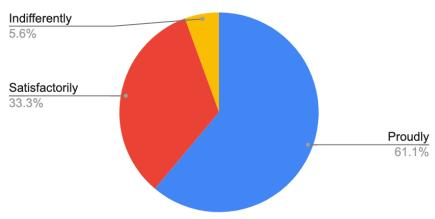


Table-30 After leaving the college how will you talk about the institution?

Parameters	Proundly	Satisfactorily	Indifferently
After leaving the college, how will you talk about the institution?	55	20	2





31. Three things most appreciated

Parameters	Three things most appreciated
Sport	17
Friendly Teacher	70
Event	9
Education	10
Canteen facilities are good	10
Student are obedient	4
College Campus	6
Anti Ragging	4

Teacher communication with student	4
Auditorium	1
Environment	33
Discipline	6
Drinking Water facilities	4
Library	14
Counseling	4
Guidance	1
College Management	11

Three things most appreciated

